







Investor Roadshow Presentation December 2024













Table of Content





पके विश्वास का Honours Your Tru:





सम्मान आपके विश्वास का

खास का Honours Your Trus







सम्मान आपके विश्वास का

Honours Your Trust

About UCO Bank

- □ Founded on 6th January 1943 at Kolkata as the United Commercial Bank. Bank was nationalized in the year 1969 along with 13 other banks. In 1985, name was changed to UCO Bank.
- Bank's Board includes representatives from the Government of India, RBI, and distinguished professionals such as Chartered Accountants, Management Experts and Economists.
- Bank has wide presence across India with total 15925 touch points comprising 3,247 branches, 2 overseas branches in Hong Kong and Singapore, 1 representative office in Iran, 2472 ATM's and 10203 BC's.
- ☐ More than 95% stake is owned by Government of India.
- ☐ Listed on the Stock Exchanges since 2003.
- □ Dedicated team of over 21000 employees serving more than 5 crore valued customers.
- ☐ Bank's "UCO mbanking plus" is rated 4.7/5 stars on the Google Playstore as on date.

H1FY25 Highlights

Business

₹4,73,704 Cr 13.56% (Y-Y) Advances ₹1,97,927 ▲ 18.00% (Y-Y) Deposit

₹2,75,777

▲ 10.57% (Y-Y)

Net Interest Income

₹4,554 Cr ▲ 16.02% (Y-Y) Operating Profit ₹2,753 Cr

▲ 26.05% (Y-Y)

Net Profit

₹1,154 Cr ▲ 84.64% (Y-Y)

Net Interest Margin

3.09% **17 bps (Y-Y)** Return on Equity

13.67% **A** 505 bps (Y-Y)

Return on Asset

0.73%

▲ 31 bps (Y-Y)

Gross NPA

3.18% ▼ 96 bps (Y-Y) Net NPA 0.73%

▼ 38 bps (Y-Y)

PCR 95.94% ▲ 87 bps (Y-Y)





सम्मान आपके विश्वास का

Honours Your Trust

Shareholding and Stock Performance







सम्मान आपके विश्वास का

Honours Your Trust

Key Strengths

1

Wide Presence

- Pan India presence with a rich legacy of 81 years.
- Presence in 3 overseas centres.
- Total 15,925 touch points.

2

Well Diversified & Improving Asset Quality

- Higher proportion of RAM at 62%
- Growing advances and declining NPAs.

Experienced
Leadership Team

 Seasoned management team with decades of experience in the sector.



सम्मान आपके विश्वास का Honours Your Trust

3

Strong Retail Liability Franchise

- Assets are funded by predominantly retail customer deposit.
- Stable Cost of Deposit and CASA ratio.

5

Robust Financial Metrics

- Growing NII and NIM margins
- Improving profitability and strong CRAR

4

Thrust on Digital Transformation

- Focusing on digitization with upgraded UCO mbanking plus app offering variety of product and services.
- More than 12.9 mn Mobile banking users and 1.7 mn Internet banking users.





सम्मान आपके विश्वास का

Honours Your Trust



Key Awards and Accolades



FY 2022-23, 2023-24, 2024-25

(Rajbhasa Kirti Puruskar)

Category: Public Sector Bank

Awarding Body: Department of Official Language,

Ministry of Home Affairs, GoI

Description: For best performance in Official

Language

FY 2022-23

Category: Public Sector Bank

Awarding Body: Maharashtra State Rural

Livelihood Mission.

Description: Certificate of Appreciation for SHG

Financing

FY 2023-24

Category: Public Sector Bank

Awarding Body: Ministry of Housing and Urban

Affairs (MoHUA)

Description: 3rd Position in the PRAISE Award for

PMSvanidhi Yojana



FY 2022-23

Category: Small & Micro Bank

Awarding Body: Ministry of Electronics and

Information Technology (MEITY)

Description: For achieving the second highest

percentage of Digital Payment Transaction

FY 2022-23

Category: Public Sector Bank

Awarding Body: Ministry of Electronics and

Information Technology (MEITY)

Description: For achieving target with the highest

percentage in BHIM-UPI transactions

FY 2023-24

Category: Mid-Size

Awarding Body: Indian Chamber of Commerce

Description: Winner-UCO Bank

Awarded on 23.08.2024 by Indian Chamber of

Commerce for best performance in Risk

Management among Public Sector Banks(Mid-Size)



सम्मान आपके विश्वास का

विश्वास का Honours Your Tri



Key Investment Highlights





Honours Your Trust



Fast Growing	Business with a healthy	y mix of portfolio
--------------	-------------------------	--------------------

Robust Loan Book Growth

Focus on Inclusive Growth

Improving Asset Quality

Improved Bond Rating & Capital Adequacy

Strong Financial Performance

Seasoned Management team with vast experience

Pan India Presence

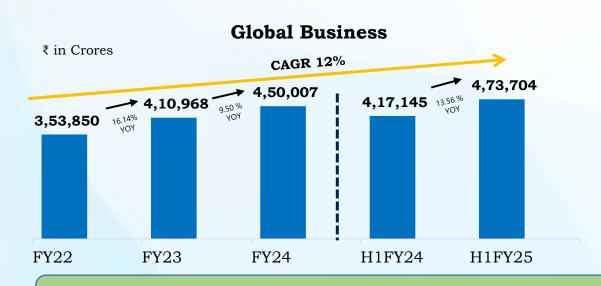
Leveraging Digital Infrastructure for Growth

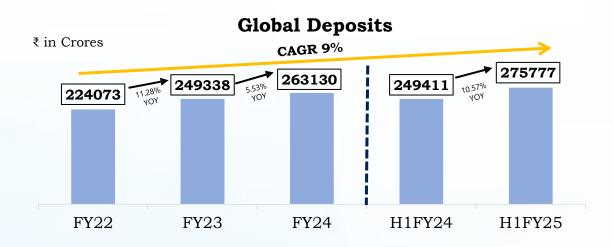
Fast Growing Business with a healthy mix of portfolio (1/2)



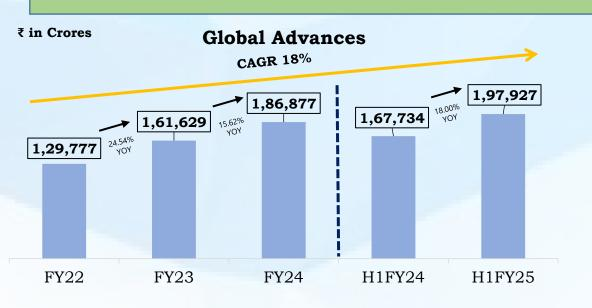


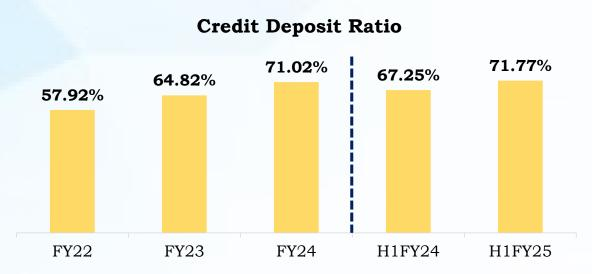
आपके विश्वास का Honours Your Trust





Driven by stable growth in Advances and Deposits at CAGR of 18% and 9% respectively






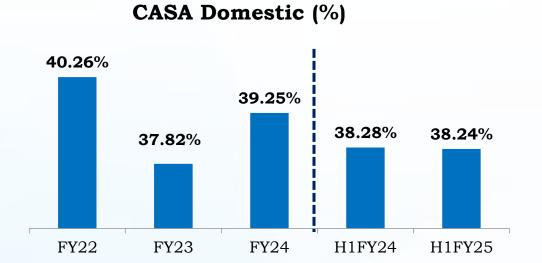
Fast Growing Business with a healthy mix of portfolio (2/2)



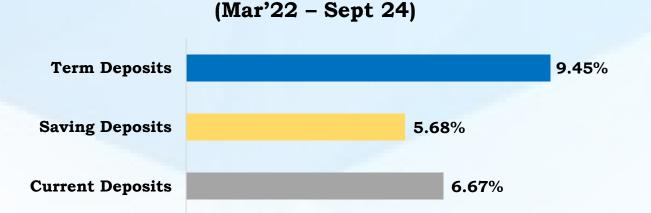


रु विश्वास का Honours Your Trust



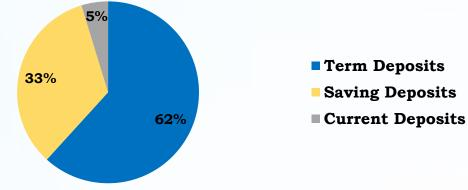


Growth in Domestic Deposit (8% CAGR) with retail deposits constantly about 70%



Domestic Deposit Growth CAGR

Domestic Deposit Mix as on 30.09.2024

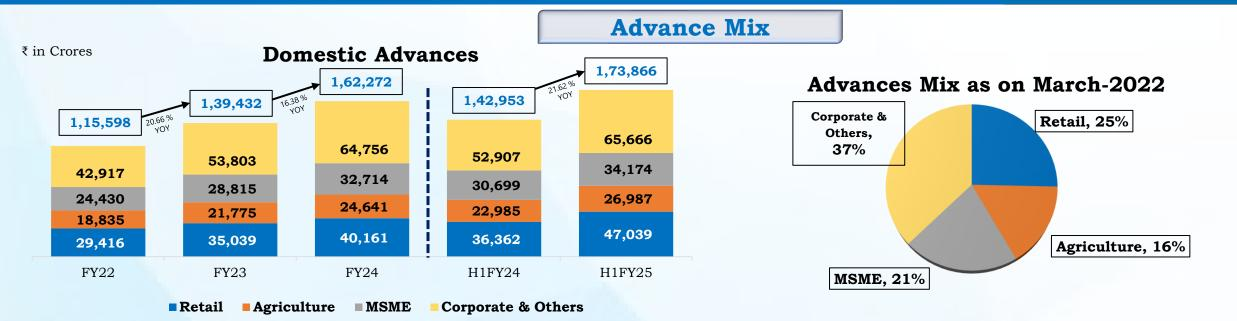


Robust Loan Book Growth (1/5)

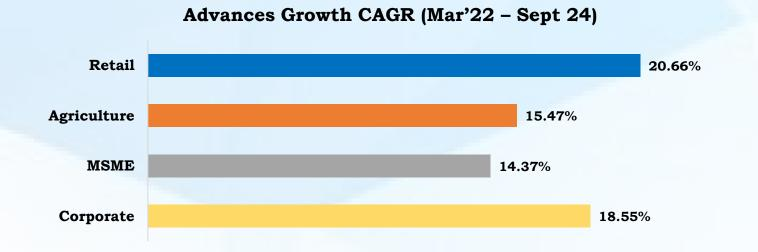


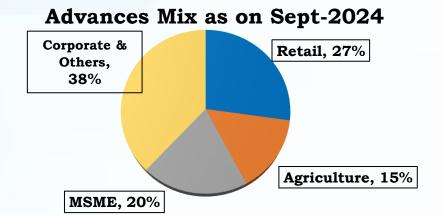


आपके विश्वास का Honours Your Trust



Maintaining consistency in RAM Portfolio at over 62%





Robust Loan Book Growth (2/5)

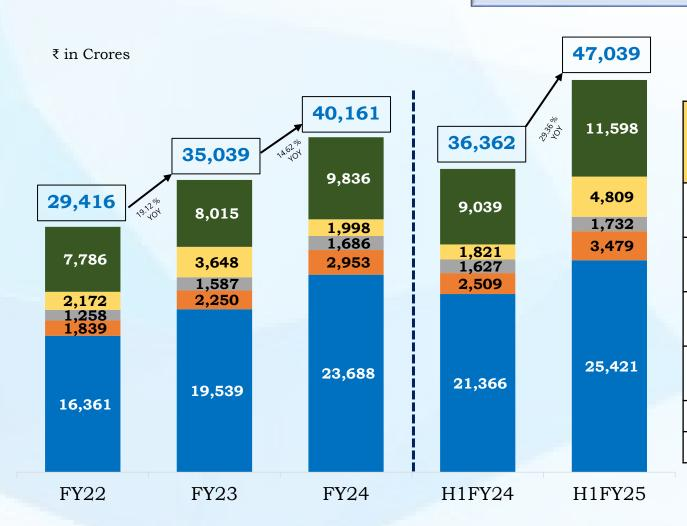




Honours Your Trust

आपके विश्वास का

Retail Advance Mix



	Growth FY 23 Y-o-Y	Growth FY 24 Y-o-Y	Growth H1FY25 Y-o-Y
Home loan	19.42 %	21.23%	18.98%
Vehicle Loan	22.35%	31.24%	38.66%
Personal Loan	26.15%	6.24%	6.45%
Pool & Co- lending	67.96%	-45.23%	164.09%
Others	2.94%	22.72%	28.31%
Total	19.12%	14.62%	29.36%

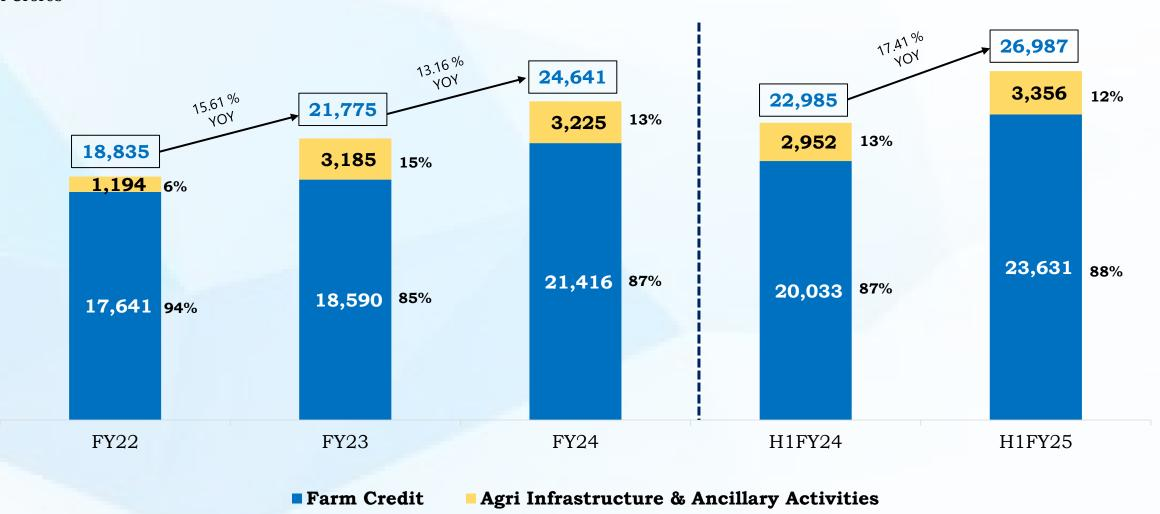
Robust Loan Book Growth (3/5)





Agriculture Advance Mix





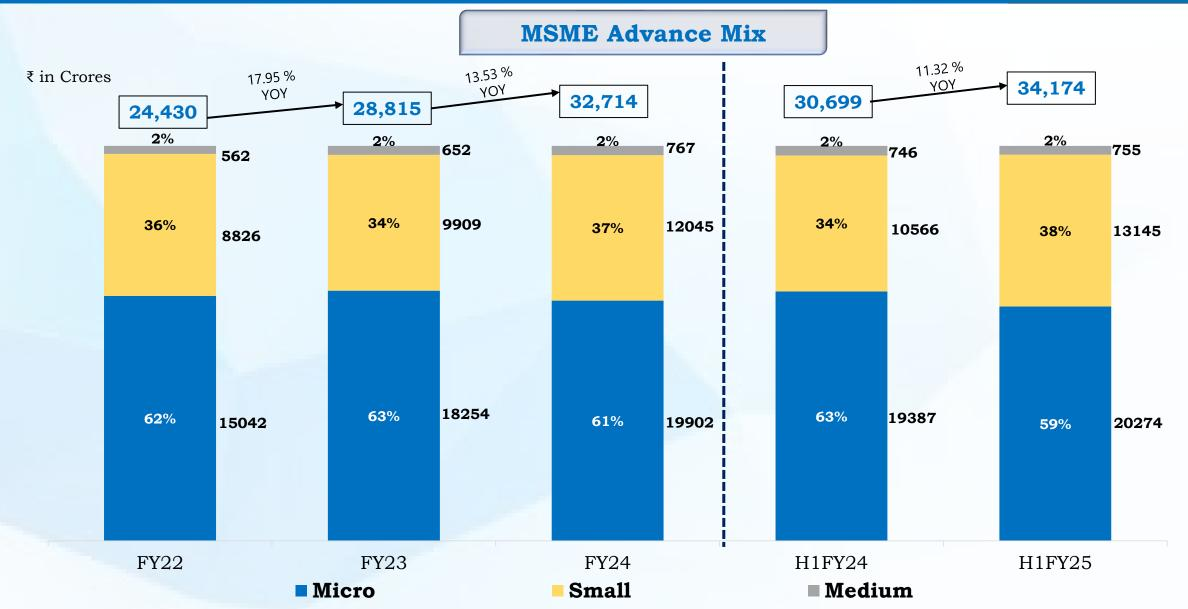
Robust Loan Book Growth (4/5)





Honours Your Trust

सम्मान आपके विश्वास का



Robust Loan Book Growth (5/5)





सम्मान आपके विश्वास का

Honours Your Trust

Diversified Loan book aimed at reducing Concentration Risk

	FY	7 22	FY 23		FY24		H1FY25	
Particulars (₹ in Cr.)	Outstanding (Rs. in crore)	% share to Domestic Advances	Outstanding (Rs. in crore)	% share to Domestic Advances	Outstanding (Rs. in crore)	% share to Domestic Advances	Outstanding (Rs. in crore)	% share to Domestic Advances
Infrastructure	12496	10.81	13576	9.74	17079	10.52	15878	9.13
Of which								
Power & Energy	7215	6.24	8416	6.04	8950	5.52	8887	5.11
Port and Road Project	2107	1.82	3289	2.36	4471	2.76	5039	2.90
Other infrastructure	3175	2.75	1870	1.34	3658	2.25	1953	1.12
Basic Metal	2192	1.90	2839	2.04	4448	2.74	5516	3.17
Textiles	730	0.63	732	0.52	1040	0.64	1395	0.80
Petroleum and Coal Products	298	0.26	348	0.25	930	0.57	981	0.56
All Engineering	1163	1.01	995	0.71	809	0.50	977	0.56
Food Processing	1301	1.13	1420	1.02	1260	0.78	1284	0.74
Commercial Real Estate	644	0.56	815	0.58	907	0.56	1126	0.65
NBFC	15739	13.62	21433	15.37	24065	14.83	24591	14.14
Retail	29416	24.45	35039	25.13	40161	24.75	47039	27.05
Agriculture	18835	16.29	21775	15.62	24641	15.18	26987	15.52
MSME	24430	21.13	28815	20.67	32714	20.16	34174	19.66
Others	8354	7.23	11645	8.35	14218	8.76	13918	8.00
Total Domestic Advance	115598	100	139432	100	162272	100	173866	100

Focus on Inclusive Growth (1/2)





सम्मान आपके विश्वास का

Honours Your Trust

1

Total Priority Sector Advances @52.54% of ANBC against norm of 40%

Achieved all mandated targets as on Sept-2024 Agriculture Advances (Priority Sector) @18.79% of ANBC against norm of 18%

> Small & Marginal Farmer @10.61% of ANBC against norm of 10%

Weaker Section @14.62% of ANBC against norm of 12%

Micro Enterprise
@13.24% of ANBC against norm of 7.5%



Amount (Rs. cr.)	As on 30.09.2023	As on 30.09.2024		
Sanctioned	2193	2132		
Disbursed	2160	2101		



Amount (Rs. cr.)	As on 30.09.2024
Target	5955
Achievement	6305
Achievement (%)	106%



PM SVANidhi

Amount (Rs. cr.)	As on 30.09.2023	As on 30.09.2024		
Applications Sanctioned	128489	170052		
Amount	168	236		

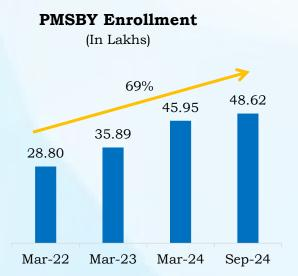
Focus on Inclusive Growth (2/2)





सम्मान आपके विश्वास का

Honours Your Trust



PMJDY Accounts

(In Lakhs)

19%

124

Mar-23

118

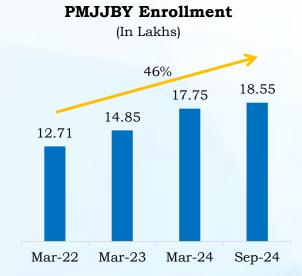
Mar-22

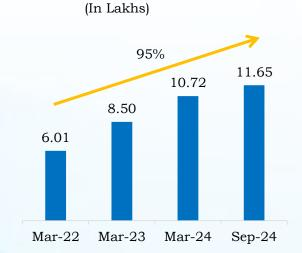
136

Mar-24

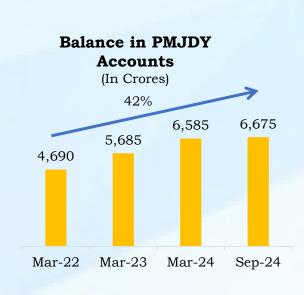
140

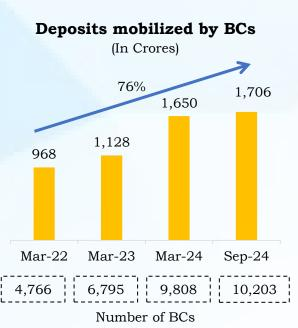
Sep-24





APY Accounts





Sept 2024

- State Level Bankers Committee (SLBC) –
 2 (Odisha & Himachal Pradesh)
- Lead District Manager (LDM) 36
- Rural Self Employment Training Center (RSETI) – 27 (7 States)
- Centre for Financial Literacy (CFL) 127
- No. of beneficiaries of CFL 584806
- Financial Literacy Counselors 15
- No. of Fin. Literacy Camps (FLC) 3231
- No. of beneficiaries of FLC 64054
- RRB -1 (Paschim Banga Gramin Bank)

No of Claims Settled up to 30.09.2024 (since inception)					
PMSBY	PMJJBY				
2,573	14,577				

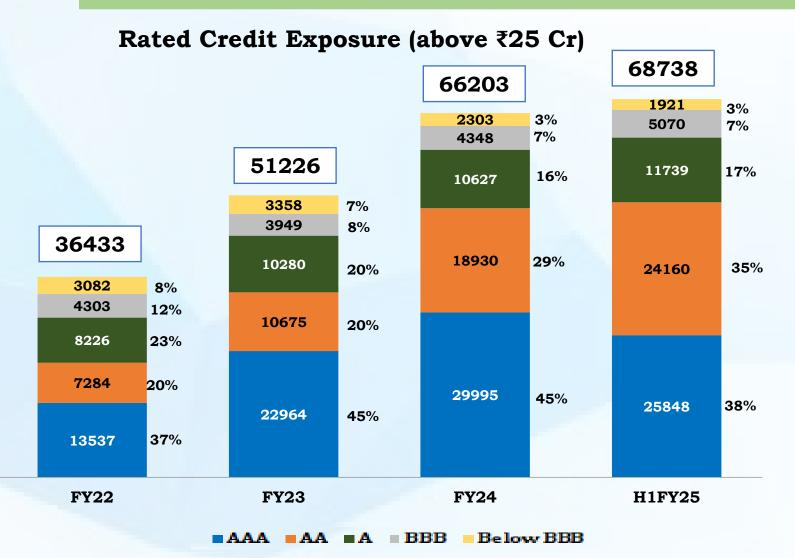
Improving Asset Quality (1/12)





के विश्वास का Honours Your Trust

Credit quality of the advance portfolio has been consistently improving over the years



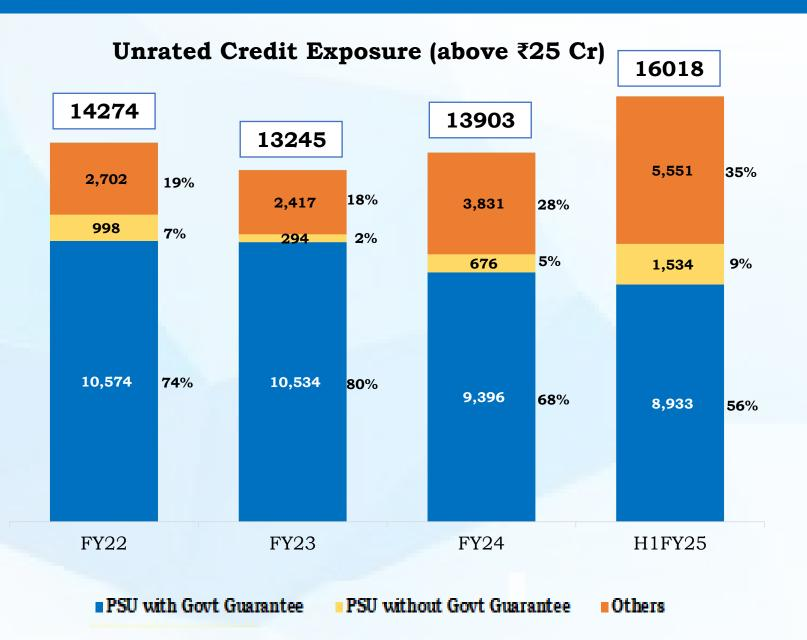
- •Out of advances over ₹25 Cr, **81%** is rated
- •90 % of the rated book is A and above
- •97% of the rated book is above investment grade (BBB and above)
- •Rating mix indicates healthy and stable asset book

Improving Asset Quality (2/12)





आपके विश्वास का Honours Your Trust



- •Out of total unrated exposure, **65**% of the exposure is in PSU Sectors
- •56% of total unrated exposure is to PSUs with Govt. Guarantee, indicating high degree of safety

Improving Asset Quality (3/12)





सम्मान आपके विश्वास का

Honours Your Trust

Healthy Portfolio of NBFC Advances with 99% Portfolio rated above A

₹ in Crores

Standard NBFC	F	722	FY23		FY	24	H1FY25	
	O/s	%	O/s	%	O/s	%	O/s	%
NBFC - PSUs (excl. HFCs)	4,564	24.40	4,200	19.61	4,550	18.91	5,917	21.67
NBFC - HFCs	6,605	35.31	8,509	39.74	6,320	26.27	4,482	16.42
NBFC - MFIs	627	3.35	991	4.63	991	4.12	1,296	4.75
NBFC - Others	6,909	36.94	7,714	36.02	12,200	50.70	15,608	57.17
Total	18,705	100.00	21,414	100	24,061	100	27,303	100

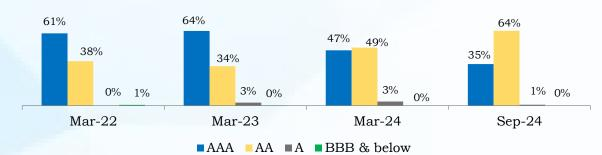
Total

Rating of Standard NBFCs



Standard NBFCs		FY22	FY23	FY24	H1FY25
Don't Sugarand	PSU	663	1182	872	392
Bank Sponsored	Private	1716	2648	705	641
Other than Bank	PSU	6807	6359 <mark>.</mark>	7347	6662
Sponsored	Private	9519	13073	17838	19607
Total		18705	23262	26762	27302

Rating of Standard HFCs



Out of Standard NBFCs, HFCs		FY22	FY23	FY24	H1FY25
Dank Guananad	PSU	663	1182	872	392
Bank Sponsored	Private	1617	2648	505	444
Other than Bank Sponsored	PSU	2244	2036	1838	745
	Private	2081	3194	3521	2901

6605

9060

6736

Improving Asset Quality (4/12)





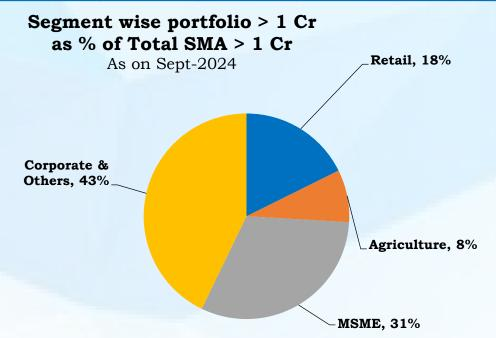
गपके विश्वास का Honours Your Trust

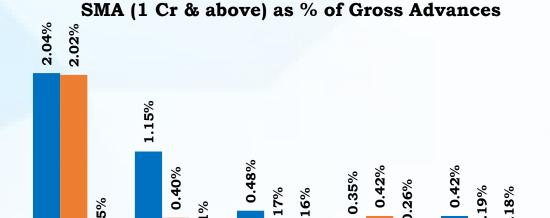
Special Mention Account (SMA) (1 Cr & above)

SMA Position of the Bank (1 Cr and above)										
	FY22		FY23		FY24		H1FY24		H1FY25	
Parameters	B/o	% of Gross Advances	B/o	% of Gross Advances	B/o	% of Gross Advances	B/o	% of Gross Advances	B/o	% of Gross Advances
SMA 0	2,184	2.04%	1,867	1.15%	889	0.48%	580	0.35%	836	0.42%
SMA 1	2,168	2.02%	650	0.40%	322	0.17%	713	0.42%	376	0.19%
SMA 2	59	0.05%	22	0.01%	295	0.16%	428	0.26%	350	0.18%
Total	4,411	4.12%	2,539	1.57%	1,506	0.81%	1,721	1.03%	1,562	0.79%

0.05%

Mar-22





Mar-24

0.01%

Mar-23

Sep-24

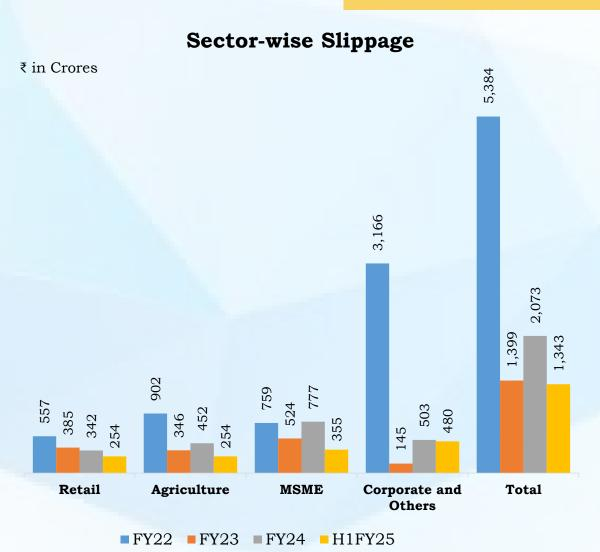
Sep-23

Improving Asset Quality (5/12)



गपके विश्वास का Honours Your Trust

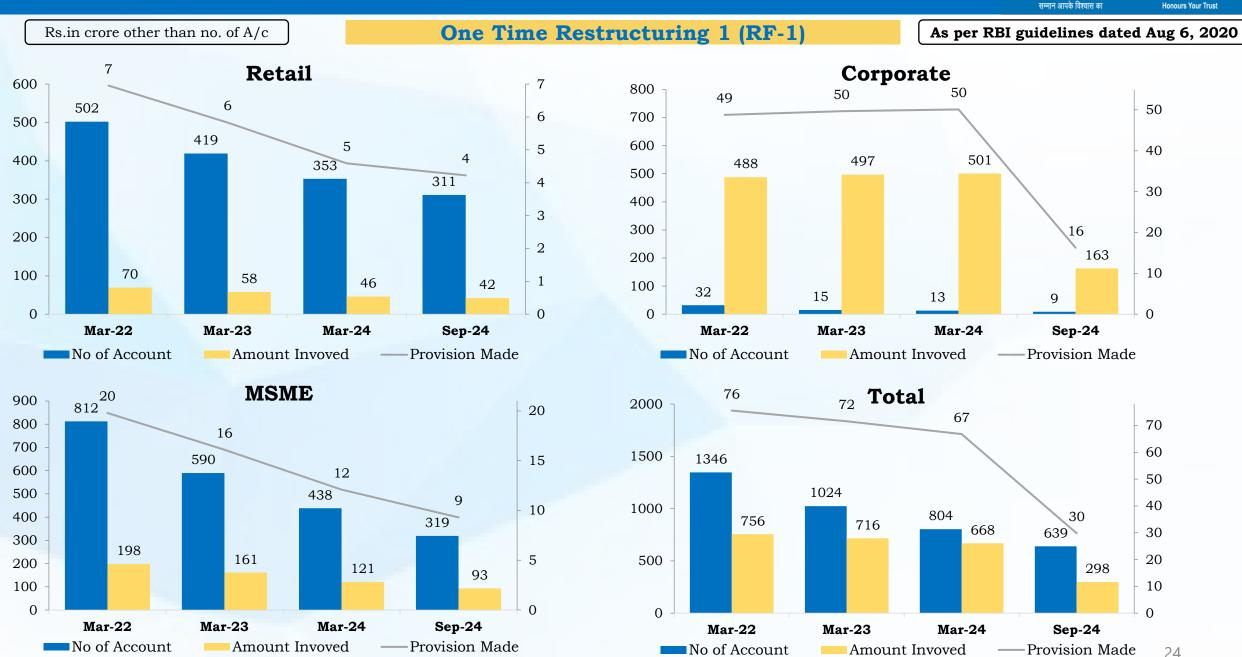
Special Mention Accounts (SMA) & Slippages



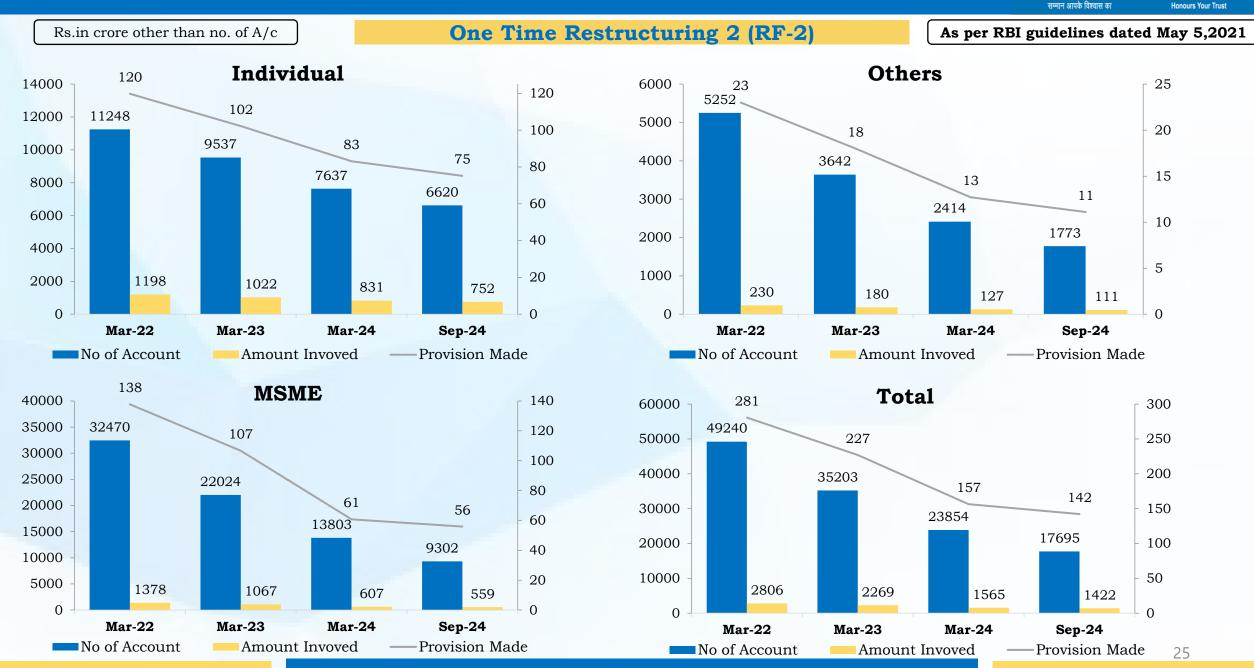
Recovery v/s Fresh Addition

Particulars	FY22	FY23	FY24	H1FY24	H1FY25
Total Recovery	4665	3,656	3.127	1245	1,699
Fresh Addition	6,123	2,096	2,072	1115	1,343
Recovery v/s Fresh Addition	0.76x	1.74x	1.51x	1.12x	1.26x

Improving Asset Quality (6/12)



Improving Asset Quality (7/12)



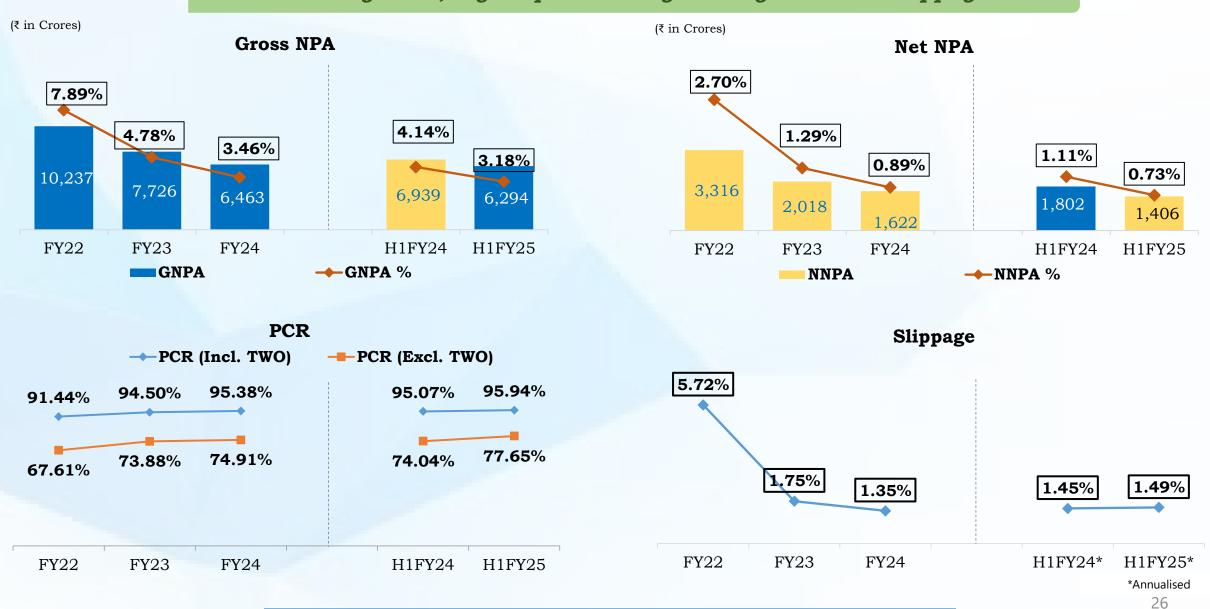
Improving Asset Quality (8/12)





आपके विश्वास का Honours Your Trust





Improving Asset Quality (9/12)





आपके विश्वास का Honours Your Trust

Movement in NPA

₹ in Crores

S1 no	Particulars	FY22	FY23	FY24	H1FY24	H1FY25
1	Opening Gross NPA	11,352	10,237	7,726	7,726	6,463
	Less:					
2	Cash Recovery	1,299	1,354	740	353	333
3	Upgradation	2,087	678	658	241	240
4	Write off	3,851	2,575	1,938	1307	941
5	Total Reduction	7,237	4,607	3,336	1902	1,513
6	Fresh Addition	6,123	2,096	2,072	1115	1343
7	Closing Gross NPA	10,237	7,726	6,463	6,939	6,294
8	Recovery in Written off + RI	1279	1,624	1,729	651	1126
9	Total Recovery + Upgradation (2 +3+8)	4665	3,656	3,127	1245	1699

Improving Asset Quality (10/12)





ापके विश्वास का Honours Your Trust

Asset Classification

₹ in Crores

Category		FY22	FY23	FY24	H1FY24	H1FY25
Luck mod 2	O/S	1,19,540	1,53,903	1,80,414	1,60,795	1,91,633
Standard	%	92.11%	95.22%	96.54%	95.86%	96.82%
Sub-standard	O/S	2,283	1,000	1,139	1,314	1,470
Sub-standard	%	1.76%	0.62%	0.61%	0.78%	0.74%
Doubtful	O/S	7,290	6,229	3,884	5,417	3,523
Doubtiui	%	5.62%	3.85%	2.08%	3.23%	1.78%
Loss	O/S	665	498	1,440	208	1,301
Loss	%	0.51%	0.31%	0.77%	0.12%	0.66%
GNPA	O/S	10237	7726	6463	6939	6294
GNPA	%	7.89%	4.78%	3.46%	4.14%	3.18%
Total Advances	O/S	1,29,777	1,61,629	1,86,877	1,67,734	1,97,927

Improving Asset Quality (11/12)





सम्मान आपके विश्वास का

Honours Your Trust

Segment NPA

₹ in Crores

		FY22		FY23		FY24		H1FY24		H1FY25						
SL No	Sector	Gross Advances	Gross NPA	% to respective portfolio	Gross Advances	Gross NPA	% to respective portfolio	Gross Advances	Gross NPA	% to respective portfolio	Gross Advances	Gross NPA	% to respective portfolio	Gross Advances	Gross NPA	% to respective portfolio
1	Retail Credit	29,416	742	2.52	35,039	605	1.73	40,161	442	1.10	36,362	498	1.37	47,039	339	0.72
2	Agriculture	18,835	3,913	20.78	21,775	3,323	15.26	24,641	3,266	13.25	22,985	3,440	14.97	26,987	3,307	12.25
3	MSME	24,430	2,599	10.64	28,815	2,209	8.10	32,714	2,405	7.35	30,699	2,280	7.43	34,174	2,235	6.54
4	Corporate	42,917	2,265	5.26	53,803	1,028	1.68	64,756	303	0.47	52,907	531	1.00	65,666	413	0.63
5	Total (1 to 4)	1,15,598	9,519	8.23	1,39,432	7165	5.14	1,62,272	6,416	3.95	1,42,953	6,749	4.72	1,73,866	6,294	3.62
6	Overseas	14,179	718	5.06	22,198	561	2.53	24,605	47	0.19	24,781	191	0.77	24,061	0	0.00
7	Total	1,29,777	10,237	7.89	1,61,629	7,726	4.78	1,86,877	6,463	3.46	1,67,734	6,939	4.14	1,97,927	6,294	3.18

Consistent reduction of GNPA in all segments

Improving Asset Quality (12/12)





ह विश्वास का Honours Your Trust

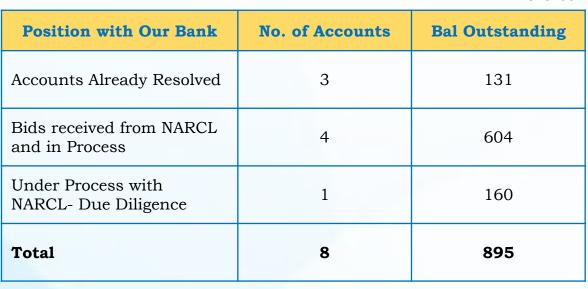
NCLT (Admitted) Accounts as on Sept-24

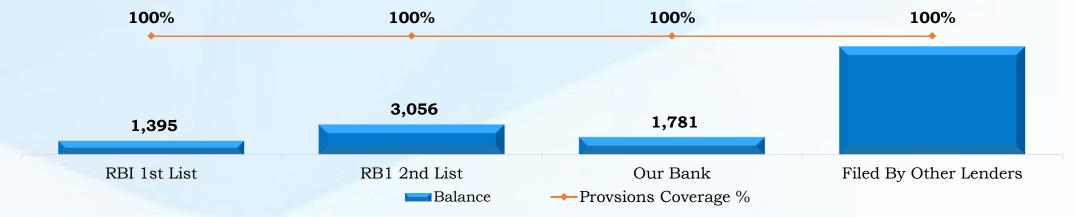
NARCL Accounts as on Sept-24

₹in	Crores
-----	--------

	_	
∓		C
₹	111	Crores

Particulars	Accounts	OLB	Provisions	PCR
RBI 1 st List	9	1,395	1,395	100%
RB1 2 nd List	16	3,056	3,056	100%
Filed by UCO	33	1,781	1,781	100%
Filed By Other Lenders		10,920	10,920	100%
Total	220	17,152	17,152	100%





Improved Bond Rating & Capital Adequacy (1/2)





सम्मान आपके विश्वास का

Honours Your Tru

		Basel III				
Sr No	Rating Agency	AT-I Bond Rating	Tier-II Bond Rating			
1	India Ratings	-	AA/Stable			
2	CARE Ratings	-	AA -/Positive			
3	Acuite Ratings	AA - /Stable	AA /Stable			
4	Infomerics Ratings	AA - /Positive	-			

Certificate of Deposit						
CRISIL Rating	A1+ (Highest Rating)					

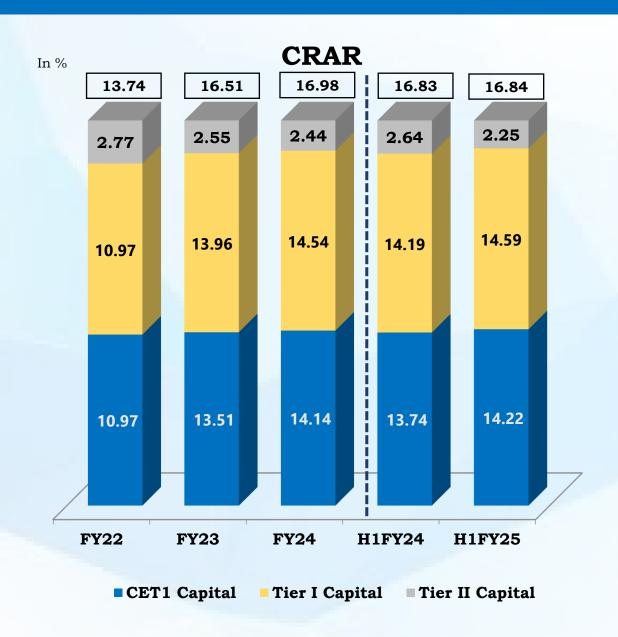
Long-term Issuer Rating								
Rating Agency	Rating	Rating Action						
India Ratings	AA/Stable	Upgraded on Oct 18, 2024						
Infomerics Ratings	AA /Positive	Reaffirmed on Aug 09, 2024						

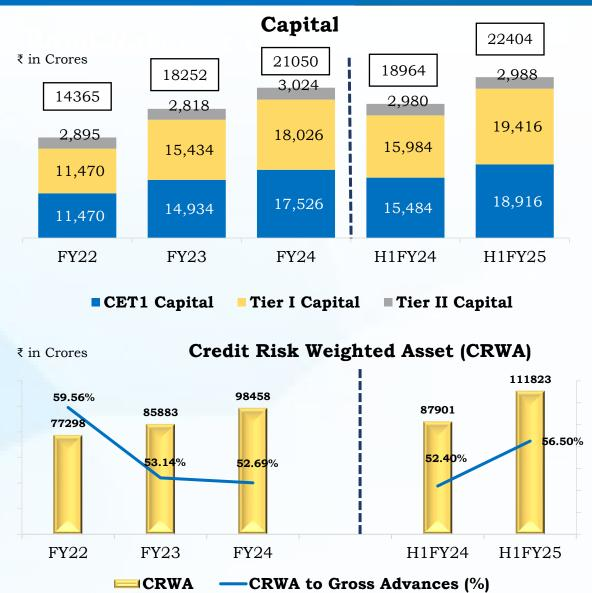
Improved Bond Rating & Capital Adequacy (2/2)



सम्मान आपके विश्वास का

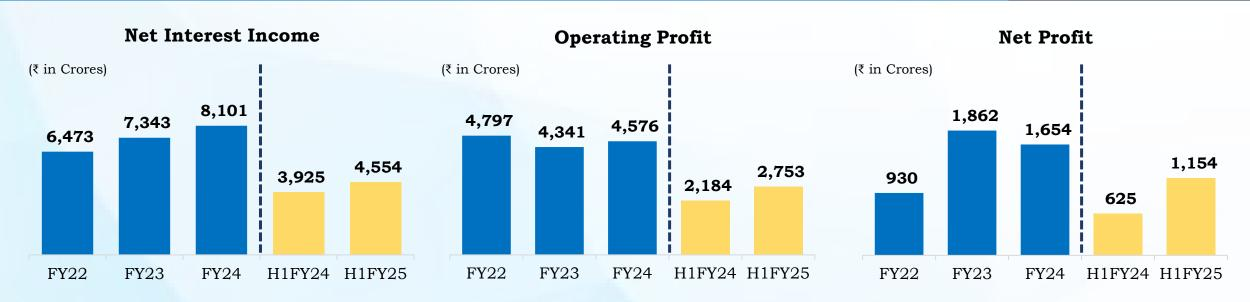
का Honours Your Trust

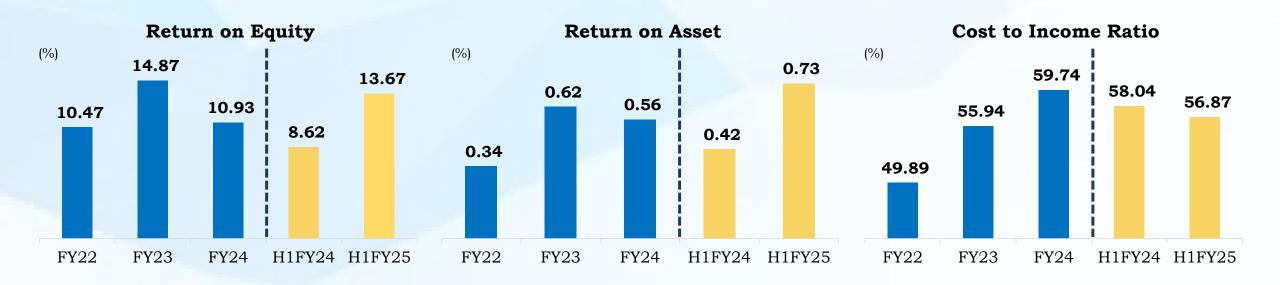




Strong Financial Performance (1/6)

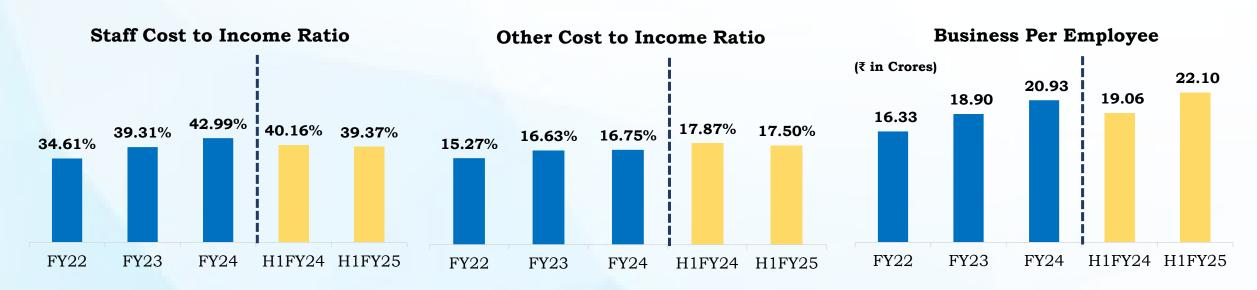


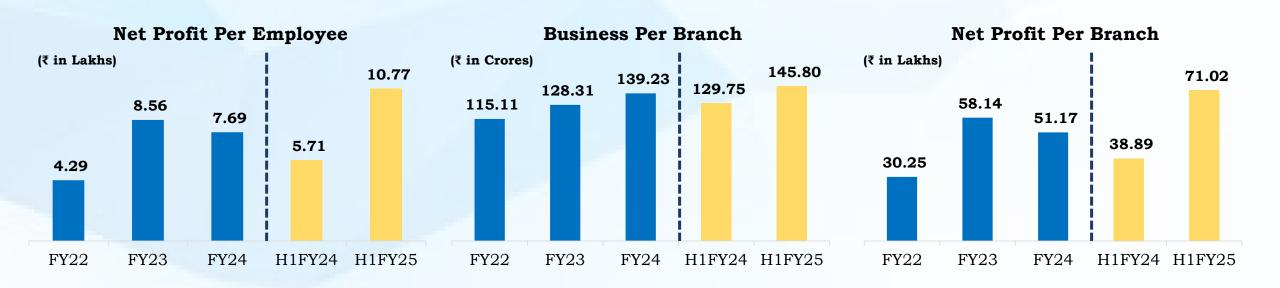




Strong Financial Performance (2/6)

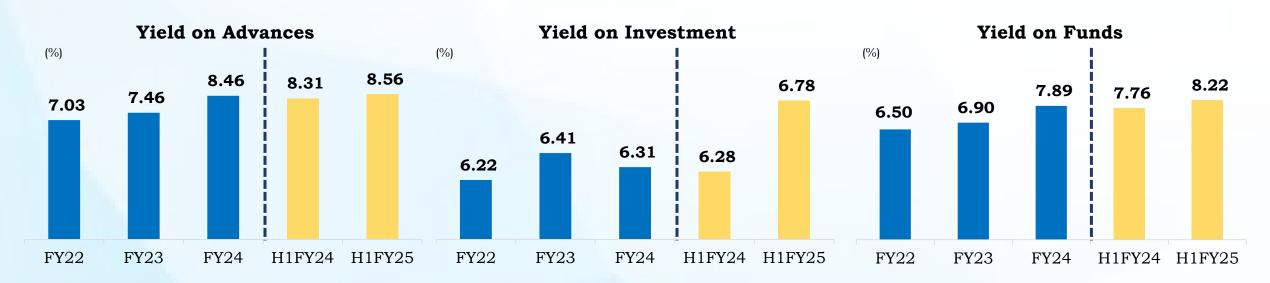


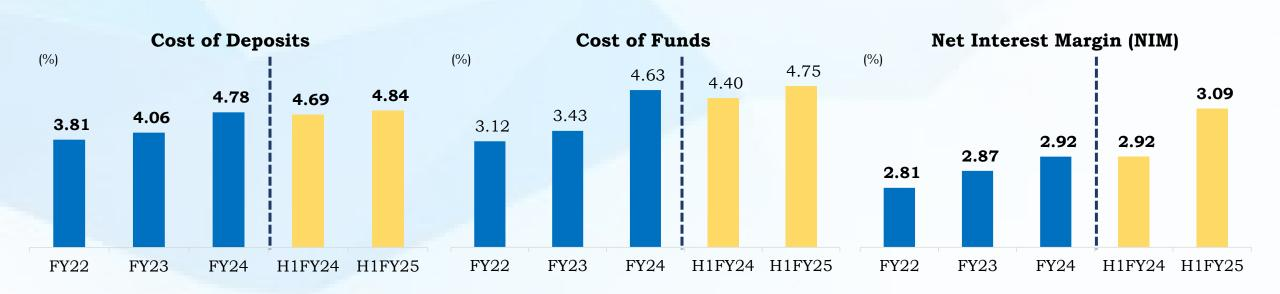




Strong Financial Performance (3/6)







Strong Financial Performance (4/6)





आपके विश्वास का Honours Your Trust

Non-Interest Income

₹ in Crores

Sr. No	Particulars	FY22	FY23	FY24	H1 FY24	H1 FY25
1	Fee based Income	983	1,000	1,137	534	662
a.	Charges & Commissions from Advance	413	401	431	189	280
b.	Commission from Bancassurance & others	20	56	68	31	22
c.	Charges & Commission from Others	550	543	638	314	360
2	Recovery in Written Off	1,546	1,624	1,487	551	950
3	Treasury Income	572	(116)	642	195	216
4	Total (1+2+3)	3,101	2,508	3266	1,280	1,828

Strong Financial Performance (5/6)





Honours Your Trust

Investment Portfolio

₹ in Crores

Sr. No	Particulars	FY22	FY23	FY24	H1 FY24	H1 FY25
1	Domestic Investment	96,818	94,693	92,970	94,691	91,715
a.	SLR	69,171	67,572	66,418	67,628	67,186
	SLR as % to Dom. Investment	71.44	71.36	71.44	71.42	73.26
b.	Non SLR	27,647	27,121	26,552	27,063	24,529
I	Held To Maturity (HTM	67,215	73,535	74,572	76,043	66,588
II	Available For Sale (AFS)	29,729	21,157	18,348	18,648	22,545
III	Held For trading (HFT) & FVTPL	(126)	_	50	-	2,329
IV	Investment in Associates	199	199	239	253	253
2	Modified Duration (AFS+HFT)	3.97	3.36	3.11	2.93	3.03
3	Overseas Investment	2,227	2,974	2,293	2,795	2721
4	Total Gross Investment (1+3)	99,045	97,667	95,263	97,486	94,436
5	HTM To Gross Domestic Investment (%)	69.42%	77.66 %	80.21%	80.31%	72.60%
6	Excess SLR (%)	13.15%	9.61%	7.85%	9.54%	7.03%

Strong Financial Performance (6/6)





सम्मान आपके विश्वास का

Honours Your Trust

Non-SLR Investment

₹ in Crores

Sr. No	Particulars	FY22		FY23		FY24		H1FY24		H1FY25	
		O/S	% Share								
1	PSU Bonds	659	2.38	616	2.27	553	2.08	585	2.16	498	2.03
2	Corporate and Other Bonds & Debentures	1,211	4.38	1,616	5.95	2,648	9.98	1,994	7.37	2,377	9.69
3	Special Govt. Sec excl. Recap Bonds	4,735	17.13	3,706	13.67	2,665	10.04	3,706	13.69	2,674	10.90
4	CG Recap. Bond	18,410	66.59	18,410	67.88	18,410	69.34	18,410	68.03	17,290	70.49
5	Share of PSU/Corporate/ Others	1,086	3.93	904	3.33	842	3.17	838	3.10	1,380	5.63
6	Venture Capital Fund	37	0.13	36	0.13	37	0.14	37	0.14	3	0.01
7	Regional Rural Bank	199	0.72	199	0.73	239	0.90	253	0.93	253	1.03
8	Security Receipts	1,310	4.74	1,097	4.05	1,061	4.00	1,049	3.88	54	0.22
9	Subsidiaries JV	-	-	-	-	-	-	-	-	-	-
10	Certificate of Deposit (CD	0	0	537	1.98	97	0.36	191	0.71	-	-
	Total Non SLR Investment	27,647	100	27,121	100	26,552	100	27,063	100	24,529	100

Seasoned Management team with vast experience (1/2)





सम्मान आपके विश्वास का

Honours Your Trust

Key Management (Chairman & Whole Time Directors)



Shri Aravamudan Krishna Kumar

Non-Executive Chairman

- Dedicated 39 years to the State Bank of India (SBI).
- Managed SBI's International Operations.
- Served on the Central Board of SBI and various Board-level committees.
- Acted as a board member for SBI subsidiaries like SBICAP Securities, SBI Life Insurance, SBI General Insurance and SBI Credit Cards.
- Holds a bachelors degree in Economics and a Certified Associate of the Indian Institute of Bankers (CAIIB).



Shri Ashwani Kumar Managing Director & CEO

- More than two decades of extensive banking experience.
- Served in various Public Sector Banks including Bank of Baroda, Corporation Bank, Oriental Bank of Commerce, Punjab National Bank and Indian Bank.
- Held the position of Executive Director at Indian Bank before becoming MD & CEO of UCO Bank.
- He is a Chartered Accountant and holds a postgraduate degree in Commerce.
- Additionally, he is a Certified Associate of the Indian Institute of Bankers (CAIIB).



Shri Rajendra Kumar Saboo

Executive Director

- Broad expertise in banking across both field and administrative roles.
- Served as Branch Head, Regional Head, and Cluster Head in multiple locations.
- Headed Integrated Treasury & International Banking, Digital Banking, and Wealth Management Departments
- Holds a Post Graduate degree in Commerce and an MBA in Banking & Finance.
- Additionally, he is a Certified Associate of the Indian Institute of Bankers (CAIIB) and has an Advanced Diploma in Management.



Shri Vijaykumar Nivrutti Kamble

Executive Director

- Began his banking journey with Bank of Maharashtra in 1990 as an Agriculture Field Officer (AFO).
- Diverse experience across various roles in both field and administrative offices.
- As General Manager, he led Resource Planning, Marketing, Corporate Services, Cash Management and Branch Expansion.
- Served as a Director on the Boards of Maharashtra Gramin Bank, PSB Alliance, and The Maharashtra Executor & Trustee Co. Ltd. (METCO)
- Holds Post Graduate degree in Economics and a member of Indian Institute of Banking & Finance.

Seasoned Management team with vast experience (2/2)





विश्वास का Honours Your Trust

Non-Executive Directors



Shri Sudhir Shyam (Govt. of India Nominee Director) Appointed w.e.f. 13.05.2024



Dr. Sarada Prasan Mohanty
(RBI Nominee Director)
Appointed w.e.f. 05.08.2024



Shri Ravi Kumar Agrawal
(Part time Non-Official Director)
Appointed w.e.f. 21.12.2021



Shri Anjan Talukdar (Part time Non-Official Director) Appointed w.e.f. 21.12.2021



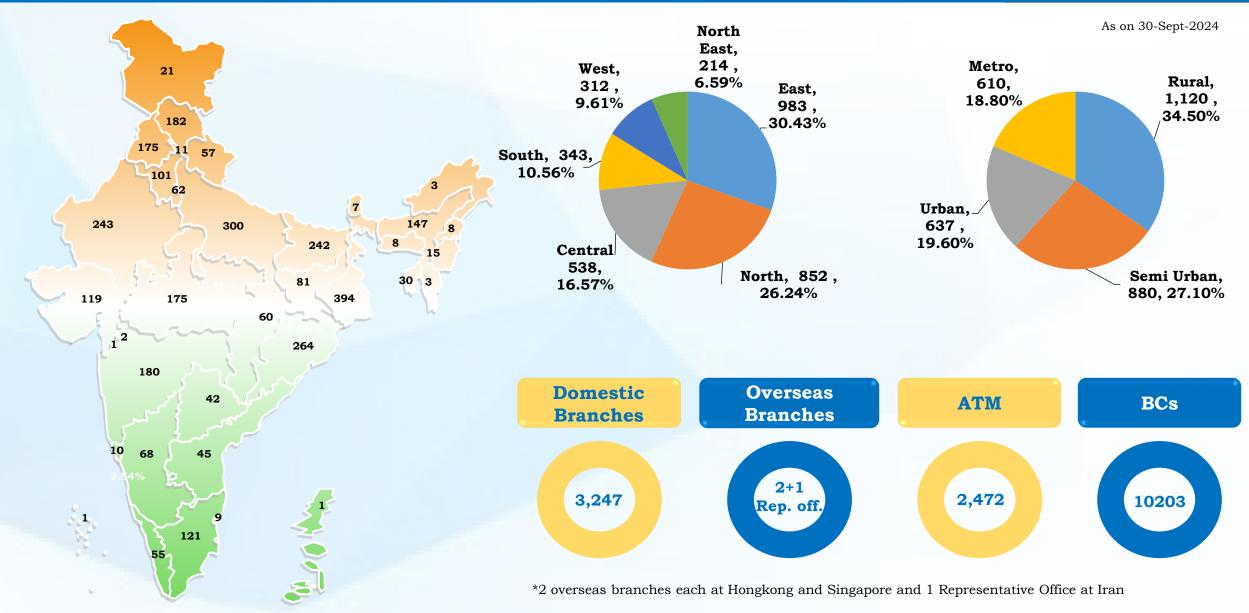
Shri Subhash Shankar Malik
(Part time Non-Official Director)
Appointed w.e.f. 08.05.2023

Pan India Presence





भापके विश्वास का Honours Your Trust



Leveraging Digital Infrastructure for growth (1/4)





के विश्वास का Honours Your Trust



Recent Launches by UCO Bank in GFF 2024

UPI Circle (issuer): It allows an UPI user to make payment permission to trusted secondary users from the payer's account with minimum intervention and with adequate risk mitigations, an UPI user can set up partial and full delegation.

UPI Lite Autopay Top-up: This feature ensures seamless small value transactions by automatically recharging an user's wallet when its balance falls below a pre-set threshold. It is providing ease of low value transactions to the customers

Leveraging Digital Infrastructure for growth (2/4)





सम्मान आपके विश्वास का

Honours Your Trus

Digital Lending Journeys redefining financial access

- Pre-Qualified Personal Loan (PQPL) STP journey
- KCC STP journey through Jan Samarth Portal
- Revamped Shishu Mudra STP Journey
- Revamped KCC Renewal Journey up to Rs 1.6 lakhs through Web and SMS
- GST Smart Scheme through STP
- STP CC Renewal upto Rs.10 lakh and Pension loan



Empowered Features in M-banking

- Integrated UPI
- Shopping
- Travel market place
- Wealth management
- Digi-Safe
- Bill Payment
- Government Scheme and Pensioner Desk

Enhanced Features in WhatsApp Banking

- Positive Pay facility through WhatsApp banking
- Link based features introduced on WhatsApp Banking
 - STP Journeys
 - Doorstep banking services
 - Grievance Redressal
 - NPS and NPS Vatsalya Opening
 - Debit Card Issuance and hotlisting
 - Cheque book apply and TDS Certificate



Enhanced Features in Internet banking

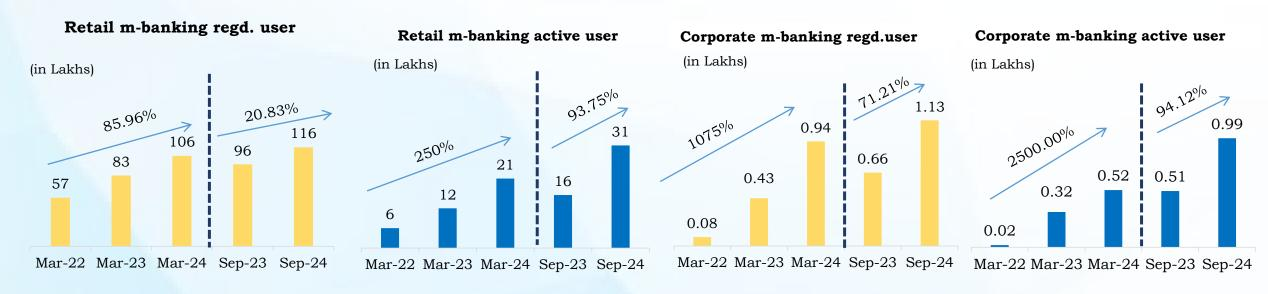
- Integration with Custom duty portal (ICEGATE) has been made live in E-Banking
- Loan repayment facility through BBPS
- Online Registration Facility for Corporate customers under sole-proprietorship
- Online Password Reset Facility for Corporate Internet Banking customers
- OTP on email for NRI customers



Leveraging Digital Infrastructure for growth (3/4)







Internet Banking User



WhatsApp Banking Users

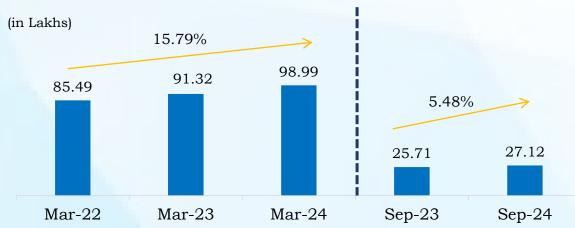


Leveraging Digital Infrastructure for growth (4/4)

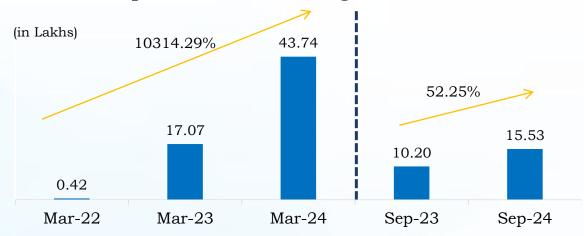


गपके विश्वास का Honours Your Trust





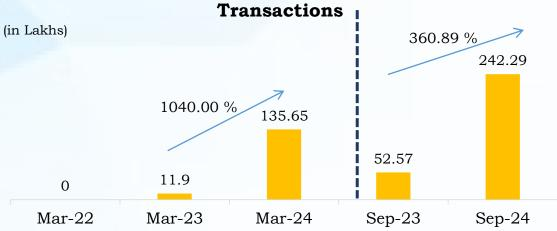
Corporate Mobile Banking Transactions



UPI No of Transactions



Digital Merchant QR (Sound Box) No of









Key Growth Strategies



Advance Growth Improving CASA (MSME, Agriculture, Retail) **Restricting Fresh Slippage Improving Other Income** Growth **Recovery & Upgradation** Recovery in Written Off A/c





गन आपके विश्वास का

Honours Your Trus

Digital Transformation & Technological Initiatives

IT Budget

- ❖ Allocated ₹1000 crores for IT & digital initiatives, with 36% spent and multiple projects in progress (RFP/evaluation/approval).
- Driving digital transformation through Project Parivartan to enhance customer experience, streamline operations, and stay competitive.
- Launched **Project Parivartan**, a bold initiative to create a fully digital-first approach across the bank's offerings, targeting a ₹10000+ crore digital balance sheet by FY25.
- **New Digital Journeys**: Rolled out new STP (Straight-Through Processing) journeys for faster, more flexible credit solutions.
 - UCO GST Smart Finance
 - Pre-Qualified Personal Loan (PQPL)
 - KCC STP through Jan Samarth Portal
 - · Revamped Shishu Mudra STP Journey
 - Revamped KCC Renewal up to ₹1.60 lakh

- Revamped FD/RD on Mobile
- Refreshed Savings Account opening through TAB
- Overdraft (OD) against FD
- STP Tarun Mudra & Kishore Mudra

B. Digital Security & IT
Infrastructure
Enhancements

A. Project

Parivartan

- Awarded ISO 27001 & PCI DSS Certification.
- Established Next Gen Network Operations Center (NOC) for 24x7 network management & Network Access Control (NAC) for endpoint security.
- Set up Cyber Security Operation Center (CSOC) with advanced technology.
- Implemented Analytics & Enterprise Data Warehouse (EDW).
- Deployed IT Asset Management and Application Whitelisting solutions.

Strategic Initiatives (2/6)





आपके विश्वास का Honours Your Trust

Digital Transformation & Technological Initiatives

- C. Tab Banking & Expansion
- **Tab Banking** introduced to focus on acquisition of quality customers.
- Impressive **growth with 1,698 branches** covered as of September 2024, and plans to extend to 2,500 branches by March 2025 with a view to enhanced customer service and deepening reach.
- Significant **milestone of ₹1 lakh crore CASA** as of the September 2024 quarter.

- D. Cybersecurity & Monitoring Enhancements
- **Transaction Monitoring Vertical:** A dedicated vertical to safeguard against cybercrime and fraudulent transactions, integrating multiple alert systems for better control.
- **PULSE**: An advanced alert monitoring system using real-time data analytics to detect unusual transactions and raise alerts to customers through automated IVR calls.

E. AI & Automation

- **UDAY (AI-based Chatbot):** UDAY, Generative AI based chatbot capable of cognitive search, live agent, co-browsing, etc, provides a personalized customer service experience, offering real-time interaction and multimedia responses in multiple languages.
- **IVR Enhancements:** UCO Sampark 2.0 now offers 31 self-service options, with 86% service fulfillment through IVR, among the best in the industry.
- Virtual RM: It has the capability to direct call access to premium call advisors for Priority Customers.

Strategic Initiatives (3/6)





सम्मान आपके विश्वास का

Honours Your Tru

Women-Centric Initiatives

Committed to empowering women, both as customers and employees. Our efforts in this direction include:

- A. Women-Centric Policies
- Introduced a special policy for female employees, reflecting our commitment to gender diversity
- As of September 2024, women represent 29.03% of our workforce
- 37 All-Women Branches, 16% Branches and 10% Zones led by Women

B. UCO Udaan Scheme

- Offering financial support to meritorious female students pursuing higher education at premier institutes in India
- Preferential loan terms and a 0.10% concession in interest rate

- C. Loan
 Concessions for
 Women
- Home Loans: 0.05% interest concession for female applicants
- MSME Loans: 0.25% concession for women in MSME schemes
- Education Loans: 0.50% concession under the IBA model for female borrowers

D. Pink Basket

- 3 unique deposit products tailored for women:
 - UCO Aparajita (Savings Account)
 - UCO Jaya Lakshmi (Current Account)
 - UCO Sanchayika (Flexi-RD Account)

Strategic Initiatives (4/6)





AI/ML Driven Decision Making



Propensity Modelling for different Bank products



AI/ML-based Spend Analysis



AI/ML-driven Default Prediction & Optimized Digital Collection



AI-powered Customer Profiling & Engagement



ML-powered Next Best Offer Recommendations



ML-based Fraud Detection & Analytics



ML-driven Cash Management Optimization



Utilizing Unstructured Data with AI





सम्मान आपके विश्वास का

A sneak peek into upcoming digital offerings



MSME Smart (₹10-25 Lakhs)

Quick, flexible loans for MSMEs, supporting growth with minimal paperwork.



Pre-Qualified Business Loan

Quick access to funds with no need for extensive paperwork.



Digital CC Renewal

Convenient online renewal of cash credit limits with quick processing.



PM Vishwakarma

Financial support for artisans and craftsmen with accessible funding options.



Select Plus Loan

Quick easy top-up on existing home loans for additional funds.



Self Help Group

Digital banking access for Self Help Groups to manage finances easily.



Fresh KCC (<₹1.6 Lakhs)

Fast-tracked Kisan Credit Card issuance for farmers up to ₹1.6 lakhs



Current Account Tab (Individual)

Fast, digital current account setup for individuals, fully paperless.



Current Account Tab (Sole Proprietorship)

Quick setup with full digital integration for KYC.

Strategic Initiatives (6/6)



सम्मान आपके विश्वास का

Honours Your Trus

Empowering Growth through Strategic transformations:

- Completed Performance Management System Project SAMSIDDHI, transforming the Bank's Human Resources.
- Connected all branches to Loan Hubs (Retail/SME/Integrated) for better credit underwriting.
- Placement of GM for Business Development at 4 centres.
- Created a dedicated Resources Business Vertical across all zones to enhance deposit mobilization.
- Formation of Gold Loan Vertical and dedicated 'Co-lending & Pool Cell' reinforcing focus in these areas.
- Appointed **Professional Advisors** (Risk, CTO, IT, HR, Collection) to align with industry best practices.

Driving Innovation through transaction monitoring & AI-Powered Solutions

- Launched the **PULSE Transaction Monitoring Vertical**, offering integrated monitoring and alert management, along with a dedicated Analytics Cell to enhance operational efficiency.
- Introduced a revamped **AI-based Call Centre** for enhanced phone banking solutions, ensuring faster and more personalized customer service.

MSME Schemes Introduced:

- 1. Textile Finance
- 2. Equipment Finance
- 3. Merchant Credit Card
- 4. Start-Up
- 5. Vahan & e-Vahan
- 6. GST Smart Finance
- 7. GeM Sahay
- 8. Arhatiyas
- 9. MSME Office

Agri Schemes Launched:

- 1. Agri Equipment Finance
- 2. Mission Shakti Scooter Yojana
- 3. Nari Samriddhi Yojana,
- 4. Modified Food & Agro Process
- 5. PM Kusum
- 6. Rice Sheller

Deposit Products Introduced:

- 1. Revamped 'Suvidha Salary' Savings Account
- 2. Business Accounts: UCO Business, UCO Business Plus, UCO Saathi' Current Account
- 3. Special FD Schemes: UCO 333', 'UCO 400', UCO NSCCL e-FDR for NCL clearing members, Green Deposit

Other Business Initiatives:

- 1. Special Concessions: For Take-over Home Loans, Home Loans for Women and Education Loans for Girl Children.
- 2. Corporate Gold Appraisers Empanelled: For standardizing gold appraisal and re-appraisal.
- 3. Expanding Footprint: 100+ New Branches in Western & Southern India.
- 4. Launched Customized Account Number- Mera Account Meri Pehchaan

ESG Initiatives





सम्मान आपके विश्वास का

Honours Your Trust



Concession @ 10 bps under UCO EV Loan scheme to encourage customers for electric vehicle

Focus on extending credit facility to Renewable Energy Sector.

Launched UCO Suryoday scheme for financing Residential Solar Plant Projects

Tree plantation campaigns nationwide on every special occasion

Upgradation to LED lighting for better efficiency and lower carbon emissions

More than 15.60 lakhs rural women were benefitted through over 1.72 lakhs SHG loans

More than 64054 & 584806 persons were educated through FLCs & Banks's Sponsored CFL respectively

More than 170052 lakh street vendors were benefitted through financing under PMSVAnidhi.

More than 8298 persons were trained through 267 training programmes conducted by 27 Bank's RSETIs in 7 states

Bio-toilets were provided in NCC Barrackpore Camp on 15th August, 2024 Advance Cyber Security Operations Centre (CSOC) equipped with advanced tools for robust threat interception

Launch of "UCO Focus"- an offsite Compliance Monitoring tool

AI enabled Call Centre for addressing customers queries and providing effective solution

Policy on Digital Payment security which establishes security standards for digital payment products and services

Enterprise Fraud Risk Management solution for prevention of unauthorised electronic banking transactions





ा आपके विश्वास का Honours Your Trust



Financial Highlights





Income Statement

₹ in Crores

Honours Your Trust

Particulars Particulars	FY22	FY23	FY24	H1FY24	H1FY25	
Interest Earned	14,981	17,651	21,854	10,443	12,102	
Other Income	3,101	2,508	3,266	1,280	1,829	
Total Income	18,082	20,159	25,120	11,723	13,931	
Interest Expended	8,508	10,307	13,754	6,517	7,548	
Operating Expenses	4,776	5,511	6,790	3,021	3,630	
Total Expenditure	13,285	15,818	20,544	9,538	11,178	
Operating Profit	4,797	4,341	4,576	2,184	2,753	
Provisions & Contingencies	3,047	1,436	2,007	1,198	952	
Profit before Tax	1,750	2,905	2,569	986	1,801	
Taxes	821	1,043	915	361	648	
Profit after Tax	930	1,862	1,654	625	1,154	

Financial Highlights





Honours Your Trust

Balance Sheet

₹ in Crores

Particulars	FY22	FY23	FY24	H1FY24	H1FY25
Capital & Liabilities					
Capital	11,956	11,956	11,956	11,956	11,956
Reserves & Surplus	11,638	13,809	15,401	14,465	16,190
Deposits	2,24,073	2,49,338	2,63,130	2,49,411	2,75,777
Borrowings	13,508	20,501	25,331	32,857	21,727
Other Liabilities & Provisions	6,609	5,260	7,873	6,722	7,158
Total Liabilities	2,67,784	3,00,863	3,23,691	3,15,411	3,32,808
Assets					
Cash & Balances with RBI	10,288	10,300	10,197	11,892	10,306
Balances with Banks	15,860	18,428	18,828	24,776	16,065
Investments	96,874	95,169	92,904	95,194	93,691
Net Advances	1,22,784	1,55,870	1,82,022	1,62,597	1,93,030
Fixed Assets	3,335	3,510	3,781	3,547	3,825
Other Assets	18,643	17,586	15,958	17,405	15,891
Total Assets	2,67,784	3,00,863	3,23,691	3,15,411	3,32,808



Glossary



- **ATM**: Automated Teller Machine
- **APY**: Atal Pension Yojana
- Base Rate: Reference rate used by banks for loan pricing
- **BCs**: Business Correspondents
- Tier I Capital: It consists mainly of share capital and disclosed reserves
- Tier II Capital: It consists of certain reserves and certain types of subordinated debt
- **CRAR**: Capital to risk weighted assets ratio is arrived at by dividing the capital of the bank with aggregated risk weighted assets for credit risk, market risk and operational risk.
- **Doubtful Asset**: An asset would be classified as doubtful if it has remained in the substandard category for a period of 12 months
- **FVTPL:** Assets are measured at fair value, gains and losses are either recognised entirely in profit or loss
- **Gross NPA:** Gross Non-Performing Assets (GNPA) are the sum of all the loans that have been defaulted
- **Held Till Maturity (HTM):** The securities acquired by the banks with the intention to hold them up to maturity
- **Held for Trading (HFT)**: Securities where the intention is to trade by taking advantage of short-term price / interest rate movements.
- **HFC**: Housing Finance Company
- **Modified Duration**: Modified Duration = Macaulay Duration / (1+y/m), where 'y' is the yield (%), 'm' is the number of times compounding occurs in a year.
- **NBFC**: Non-Banking Financial Company
- **Net Interest Income (NII):** The NII is the difference between the interest income and the interest expenses
- **Net Interest Margin (NIM)**: Net interest margin is the net interest income divided by average interest earning assets
- **Non-Interest Income**: The differential (surplus or deficit) between non-interest income and non-interest expenses as a percentage to average total assets
- Net NPA: Gross NPA (Balance in Interest Suspense account + DICGC / ECGC claims received and held pending adjustment + Part payment received and kept in suspense account + Total provisions held)

- **Non Performing Assets (NPA)**: Any loan account that has been classified by a bank or financial institution as sub-standard, doubtful or loss assets in terms of asset classification norms of RBI.
- **Overdraft**: An overdraft occurs when you do not have enough available funds in your account to cover a cheque or other withdrawal, but the bank pays the items and overdraws your account.
- **PCR**: Provisioning Coverage Ratio
- **PMJDY**: Pradhan Mantri Jan-Dhan Yojana
- **PMJJBY**: Pradhan Mantri Jeevan Jyoti Bima Yojana
- PMSBY: Pradhan Mantri Suraksha Bima Yojana
- **PSU**: Public Sector Undertaking
- **Restructuring**: Restructuring would normally involve modification of terms of the advances / securities, which would generally include, among others, alteration of repayment period / repayable amount / the amount of installments and rate of interest
- **Risk Weighted Asset**: The notional amount of the asset is multiplied by the risk weight assigned to the asset to arrive at the risk weighted asset number
- **RSETI**: Rural Self Employment Training Institutes
- **SMA**: Special Mention Accounts(SMA) refer to the accounts that show signs of turning into a non-performing asset in the first 90 days or even before being identified as an NPA
- **SLR**: SLR is the portion that banks need to invest in the form of cash, gold or government approved securities.
- **UPI**: Unified Payments Interface
- **Written o**ff: Loan write-off means the lender considers the loan a loss and write it off from the balance sheet to equalise it
- Yield to Maturity (YTM) or Yield: The Yield to maturity (YTM) is the yield promised to the bondholder on the assumption that the bond will be held to maturity and coupon payments will be reinvested at the YTM. It is a measure of the return of the bond
- Yield on Advances: Interest Income / Avg. Advances
- Yield on Funds: Income generated from an investment, separate from the principal



Disclaimer



This presentation has been prepared for general information purposes in respect of UCO Bank ("Bank") together with its associate, as applicable (together, with the Bank, the "Group") only, without regard to any specific objectives, suitability, financial situations and needs of any particular person and does not constitute any recommendation or form part of any offer or invitation, directly or indirectly, in any manner, or inducement to sell or issue, or any solicitation of any offer to purchase or subscribe for, any securities of the Bank in any jurisdiction, nor shall it or any part of it or the fact of its distribution form the basis of, or be relied on in connection with, any contract or commitment therefor. This presentation does not solicit any action based on the material contained herein. Nothing in this presentation is intended by the Group to be construed as legal, accounting or tax advice.

This presentation has not been approved and will not or may not be reviewed or approved by any statutory or regulatory authority in India or by any stock exchange in India.

This presentation contains certain forward-looking statements relating to the business, financial performance, strategy and results of the Group and/or the industry in which it operates. Forward-looking statements are statements concerning future circumstances and results, and any other statements that are not historical facts, sometimes identified by the words including, without limitation, "intends", "plans", "aims", "targets", and similar expressions. The forward-looking statements, including those cited from third party sources, contained in this presentation are based on numerous assumptions and are uncertain and subject to risks. A multitude of factors including, but not limited to, changes in demand, competition and technology, can cause actual events, performance or results to differ significantly from any anticipated development. Neither the Group nor its affiliates or advisors or representatives nor any of its or their parent or subsidiary undertakings or any such person's officers or employees guarantees that the assumptions underlying such forward-looking statements are free from errors nor does either accept any responsibility for the future accuracy of the forward-looking statements contained in this presentation or the actual occurrence of the forecasted developments. Forward-looking statements speak only as of the date of this presentation and are not guarantees of future performance. As a result, the Group expressly disclaims any obligation or undertaking to release any update or revisions to any forward-looking statements in this presentation as a result of any change in expectations or any change in events, conditions, assumptions or circumstances on which these forward-looking statements are based. Given these uncertainties and other factors, viewers of this presentation are cautioned not to place undue reliance on these forward-looking statements. Certain numbers in these presentations and materials have been subject to routine rounding off and accordingly figures shown as total in tables and diagrams may not be an arithmetic aggregation of the figures that precede them.

The information contained in these presentations and materials are only current as of the dates specified herein and have not been independently verified. None of the Group, its directors, promoter or affiliates, nor any of its or their respective employees, advisers or representatives or any other person accepts any responsibility or liability whatsoever, whether arising in tort, contract or otherwise, for any errors, omissions or inaccuracies in such information or opinions or for any loss, cost or damage suffered or incurred howsoever arising, directly or indirectly, from any use of this presentation or its contents or otherwise in connection with this presentation, and makes no representation or warranty, express or implied, for the contents of this presentation including its accuracy, fairness, completeness or verification or for any other statement made or purported to be made by any of them, or on behalf of them, and nothing in this presentation or at this presentation shall be relied upon as a promise or representation in this respect, whether as to the past or the future. Past performance is not a guide for future performance. The information contained in this presentation is current, and if not stated otherwise, made as of the date of this presentation. The Group undertakes no obligation to update or revise any information in this presentation as a result of new information, future events or otherwise. Any person/ party intending to provide finance/ invest in the shares/ businesses of the Group shall do so after seeking their own professional advice and after carrying out their own due diligence procedure to ensure that they are making an informed decision.

This presentation includes certain industry data and projections that have been obtained from industry publications and surveys. Industry publications and surveys and forecasts generally state that the information contained therein has been obtained from sources believed to be reliable, but there is no assurance that the information is accurate or complete. Neither the Bank nor any of its advisors or representatives have independently verified any of the data from third-party sources or ascertained the underlying economic assumptions relied upon therein. All industry data and projections contained in this presentation are based on data obtained from the sources cited and involve significant elements of subjective judgment and analysis, which may or may not be correct. For the reasons mentioned above, you should not rely in any way on any of the projections contained in this presentation for any purpose.



Disclaimer



Honours Your Trust

This presentation is not a prospectus, a statement in lieu of a prospectus, an offering circular, an advertisement or an offer document under the Companies Act, 2013, as amended, the Securities and Exchange Board of India (Issue of Capital and Disclosure Requirements) Regulations, 2018, as amended, or any other applicable law in India.

This presentation is strictly confidential and may not be copied or disseminated, reproduced, re-circulated, re-distributed, published or advertised in any media, website or otherwise, in whole or in part, and in any manner or for any purpose. Any unauthorized use, disclosure or public dissemination of information contained herein is prohibited. No person is authorized to give any information or to make any representation not contained in or inconsistent with this presentation and if given or made, such information or representation must not be relied upon as having been authorized by any person. Failure to comply with this restriction may constitute a violation of the applicable securities laws. Neither this document nor any part or copy of it may be distributed, directly or indirectly, in the United States. The distribution of this document in certain jurisdictions may be restricted by law and persons into whose possession this presentation comes should inform themselves about and observe any such restrictions. Accordingly, any persons in possession of this document should inform themselves about and observe any such restrictions. By reviewing this presentation, you agree to be bound by the foregoing limitations. You further represent and agree that you are located outside the United States and you are permitted under the laws of your jurisdiction to receive this presentation. You may not repackage or sell the presentation.

Information contained in a presentation hosted or promoted by the Group is provided "as is" without warranty of any kind, either expressed or implied, including any warranty of fitness for a particular purpose.

This presentation is not an offer to sell or a solicitation of any offer to buy the securities of the Bank in the United States or in any other jurisdiction where such offer or sale would be unlawful. Securities may not be offered, sold, resold, pledged, delivered, distributed or transferred in to or within the United States. The Bank's securities have not been and will not be registered under the U.S. Securities Act, 1933, and will not be offered in the United States.

The distribution of these materials in certain jurisdictions may be restricted by law and persons into whose possession these materials come should inform themselves about and observe any such restrictions.

By accessing this presentation, you accept this disclaimer and any claims arising out of or in connection with this presentation shall be governed by the laws of India and only the courts in the concerned state in India and no other courts shall have jurisdiction over the same.



सम्मान आपके विश्वास का

Honours Your Trust

Thank you